

Fitting for bottom-running wooden doors up to 80 kg (176 lbs.), with surface or recess mounted running track. With soft and self closing mechanism.

Product highlights

Flexibility One, two or three track system for doors or

room dividers

Productivity Multi-track guide and running tracks reduce

installation cost

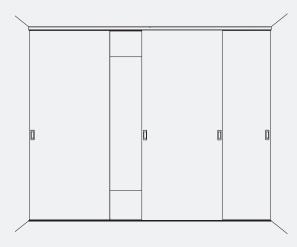
Technical specifications

Max. 80 kg (176 lbs.)

↑ Max. 2400 mm (7' 10 7/16'')

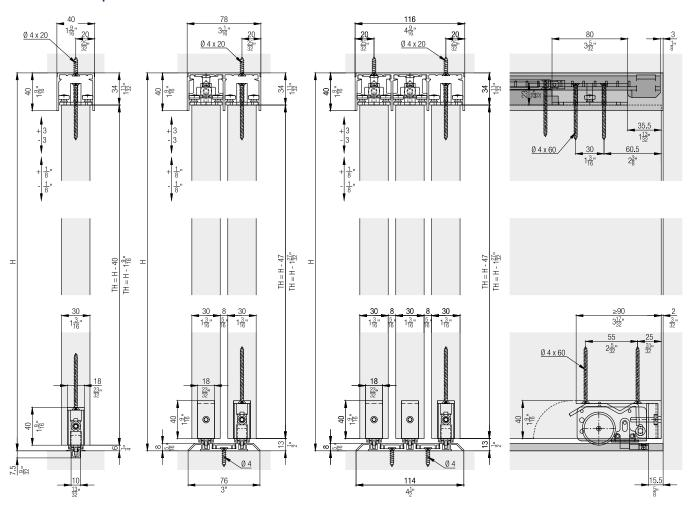
⇔ Max. 2000 mm (6' 6 3/4'')

28-30 mm (1 3/32" to 1 3/16")



Installation examples

 $\rightarrow \, \, \Big[($



Set for 1 wooden door up to 80 kg (176 lbs.)

		No.	
Hawa Divido 80 H, for 1 door			042.3026.075
Set consisting of:		042.3026.075	No.
10000	Running gear, bottom running, steel	2	042.3018.071
	Adapter for wooden door, plastic, anthracite	2	042.3036.001
	Flat countersunk head chipboard screw, 4x60 mm (5/32"x2 3/8"), steel, zinc-plated	4	600.0000.139
	Stopper to running track Hawa Divido 80, plastic, grey	2	042.3008.071
\Diamond	Soft closing gum, plastic, grey	2	042.0126.001
	Track end piece, plastic, grey	1	042.3046.001
	Set top guide	1	042.3032.172
	Stopper to guide track, plastic, grey	2	042.3012.071

Running tracks (overview on page 503)

		mm (inch)	No.
	Running track, aluminum, anodized,	6,000 (19' 8 7/32'')	042.3089.600
	flush mounted	cut to size	042.3089.990
		2,500 (8' 2 7/16'')	042.3089.600
	Single running track for 042.3039.,	3,500 (11' 5 25/32'')	042.3037.350
	aluminum, anodized	6,000 (19' 8 7/32'')	042.3037.600
		cut to size	042.3037.990
	Mounting track for 042.3037., aluminum,	6,000 (19' 8 7/32'')	042.3039.600
	anodized	cut to size	042.3039.990
	Single running track, aluminum, anodized.	6,000 (19' 8 7/32'')	042.3040.600
	surface mounted	cut to size	042.3040.990
	Double running track, aluminum, anodized,	6,000 (19' 8 7/32'')	042.3041.600
	pre-drilled, surface mounted	cut to size	042.3041.990
	/ // Single running	6,000 (19' 8 7/32'')	042.3080.600
	aluminum, anodized, surface mounted	cut to size	042.3080.990
	Double running track, aluminum, anodized, (19' 8 7/32")	6,000 (19' 8 7/32'')	042.3081.600
	pre-drilled, surface mounted	cut to size	042.3081.990
	Triple running track, aluminum, anodized,	6,000 (19' 8 7/32'')	042.3082.600
	pre-drilled, surface mounted	cut to size	042.3082.990
	Clip cover for 042.3039./042.3041./	6,000 (19' 8 7/32'')	042.3038.600
	042.3081./042.3082., aluminum, anodized	cut to size	042.3040.600 042.3040.990 042.3041.600 042.3041.990 042.3080.600 042.3081.600 042.3081.990 042.3082.600 042.3082.990

Track end piece set for single running tracks

		No.
	Track-end piece to 042.3089., plastic, gray, 2-piece set	042.3090.081
	Track-end piece to 042.3080., plastic, gray, 2-piece set	042.3087.081

Hawa Divido 80 H

Guide tracks

		mm (inch)	No.
		2,500 (8' 2 7/16'')	042.3049.250
	Single guide track,	3,500 (11' 5 25/32'')	042.3049.350
	aluminum, anodized	6,000 (19' 8 7/32'')	042.3049.600
		cut to size	042.3049.990
	Double guide track,	2,500 (8' 2 7/16'')	042.3011.250
		3,500 (11' 5 25/32'')	042.3011.350
	aluminum, anodized, flush mounting	6,000 (19' 8 7/32'')	042.3011.600
	,	cut to size	042.3011.990
h h	Triple guide track,	6,000 (19' 8 7/32'')	042.3085.600
	aluminum, anodized	cut to size	042.3085.990

Soft close For soft closing in opening and closing direction order 2 sets.

				No.
Soft close Hawa Divido 80, 61–80 kg (133 to 176 lbs.), 1 piece			042.3103.071	
Soft close Hawa 10-60 kg (22 to	a Divido 80, 132 lbs.), 1 piece			042.3103.072
Set consisting of:		042.3103.071	042.3103.072	No.
	Soft close, bottom running, 61–80 kg (134 to 176 lbs.), plastic	1		042.3107.071
	Damper support, bottom running, plastic	1	1	042.3108.001
	Support bracket, bottom running, steel, zinc-plated	1	1	042.3110.101
	Stopper with trigger, plastic	1	1	042.3109.071

Flat countersunk head chipboard screw,

4x60 mm (5/32"x2 3/8"), steel, zinc-plated

Cross recessed flat countersunk head screw, M4x50 mm

(5/32"x1 31/32"), steel,

(22 to 132 lbs.), plastic

Soft close, bottom running, 10–60 kg

zinc-plated

600.0000.139

600.0000.492

042.3107.072

2 2

2

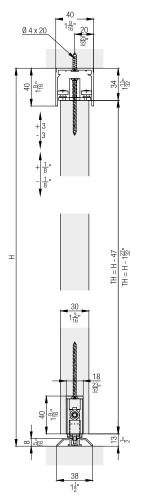
Wall compensation profiles

		mm (inch)	No.
	Wall compensation profile, with sealing	2,500 (8' 2 7/16'')	042.3064.071
	profile gray, aluminum, anodized	3,000 (9' 10 1/8 '')	

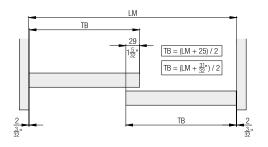
Intermediate stop (cannot be used in conjunction with soft closing mechanism)

	No.
Intermediate stop, plastic, gray	042.3031.071

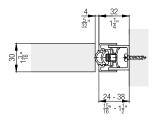
Further installation examples



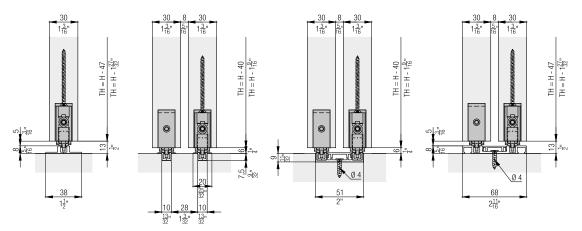
Calculations



Wall compensation profile

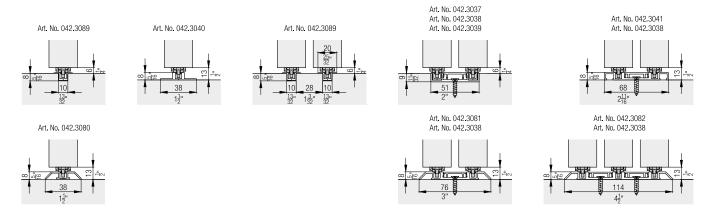


Installation examples running tracks

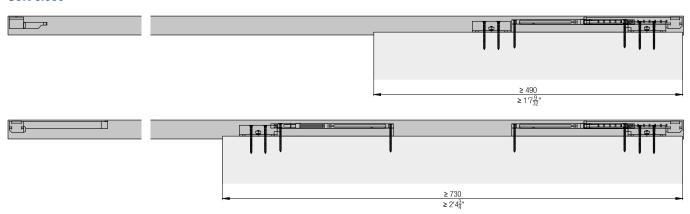


Hawa Divido 80 H

Overview running tracks



Soft close



Accessories

- Hawa Divido overview from page 503

Planning/execution

Further information about the product can be found on www.hawa.com.